


IAIA WAB Event


Better hydropower for biodiversity and people: energy sector planning and screening tools for better project site selection



18 February 2020








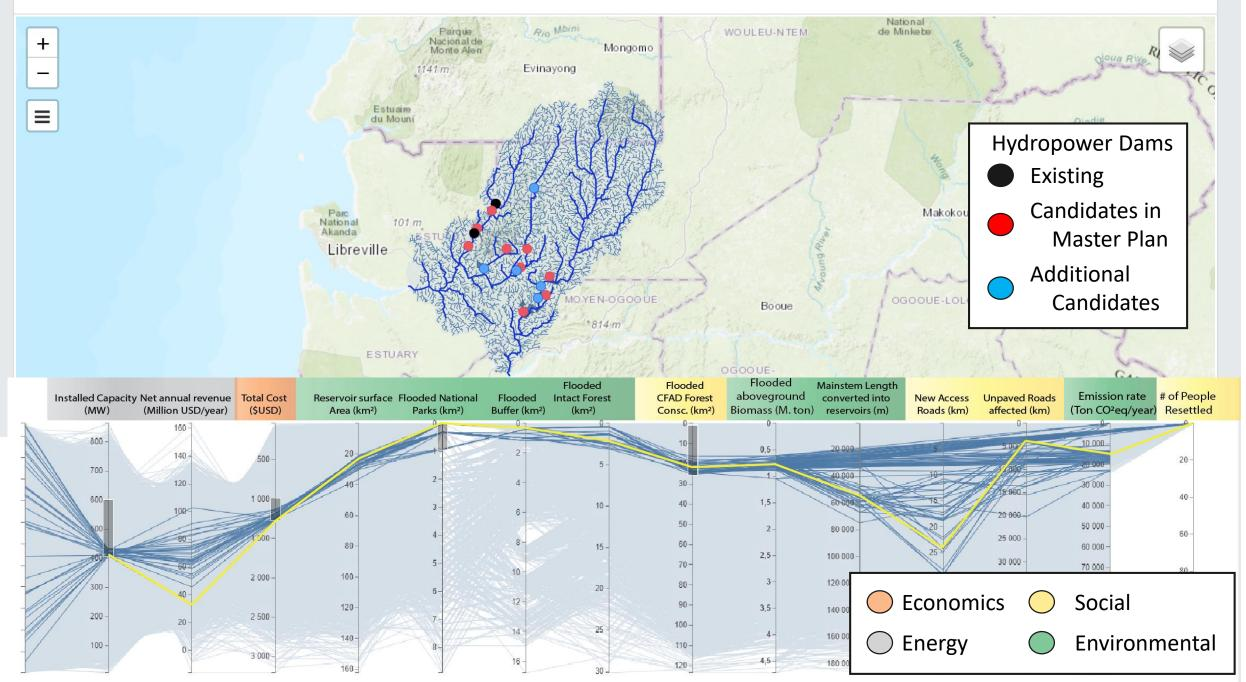


Value of Strategic Planning















Metrics Developed for Hydropower Planning

Economic

- Annual Payment (M USD/Yr)
- Construction Cost (M USD)
- Net annual revenue (M USD/Yr)
- Gross annual revenue (M USD/Yr)

Energy

- Annual production (GWh)
- Installed capacity (MW)

- Social
- Number of people resettled (#)
- Length of new access roads (km)
- Area of forest concession flooded by reservoirs (km²)
- Unpaved roads affected (m)

Environmental

- Connected streams to the ocean (km)
- Emission rate (Ton CO₂ eq/year)
- Reservoir surface area (km2)
- Flooded areas of Intact Forest Landscape (km²)
- Flooded areas in National parks (km²)
- Flooded aboveground biomass (Million ton)